



### Monitoring Elastic Cloud Services

#### **Demetris Trihinas**

trihinas@cs.ucy.ac.cy

Advanced School on Service Oriented Computing (SummerSoc 2014)
30 June – 5 July, Hersonissos, Crete, Greece





#### **Presentation Outline**

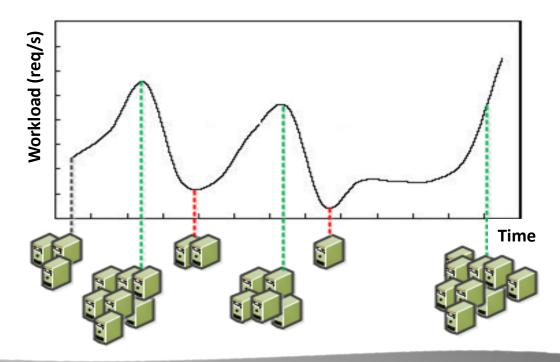
- Elasticity in Cloud Computing
- Cloud Service Monitoring Challenges
- Existing Monitoring Tools and their Limitations
- JCatascopia Monitoring System
  - Architecture
  - Features
  - Evaluation
- Conclusions and Future Work





# **Elasticity in Cloud Computing**

Ability of a system to expand or contract its dedicated resources to meet the current demand







# **Cloud Monitoring Challenges**

- Monitor heterogeneous types of information and resources
- Extract metrics from multiple levels of the Cloud
  - Low-level metrics (i.e. CPU usage, network traffic)
  - High-level metrics (i.e. application throughput, latency, availability)
- Metrics collected at different time granularities





# **Cloud Monitoring Challenges**

- Operate on any Cloud platform
- Monitor Cloud services deployed across multiple Cloud platforms
- Detect configuration changes in a cloud service
  - Application topology changes (e.g. new VM added)
  - Allocated resource changes (e.g. new disk attached to VM)

**Elasticity Support** 

"Managing and Monitoring Elastic Cloud Applications", D. Trihinas and C. Sofokleous and N. Loulloudes and A. Foudoulis and G. Pallis and M. D. Dikaiakos, 14th International Conference on Web Engineering (ICWE 2014), Toulouse, France 2014





### **Existing Monitoring Tools**





# Cloud Specific Monitoring Tools

#### **Benefits**



Provide MaaS capabilities





Fully documented





- Easy to use
- Well integrated with underlying platform

#### Limitations

 Commercial and proprietary which limits them to operating on specific Cloud laaS providers





# General Purpose Monitoring Tools

#### **Benefits**

- Open-source
- Robust and light-weight
- System level monitoring
- Suitable for monitoring Grids and Computing Clusters

#### **Limitations**

Not suitable for dynamic (elastic) application topologies







#### Monitoring Tools with Elasticity Support

- [de Carvalho et al., INM 2011]
  - Nagios + Controller on each physical host to notify Nagios Server
     with a list of instances currently running on the system
- Lattice Monitoring Framework [Clayman et al., NOMS 2011]
  - Controller periodically requests from hypervisor list of current running VMs

#### Limitations

- Special entities required at physical level
- Depend on current hypervisor





## **JCatascopia Monitoring System**





## **JCatascopia Monitoring System**

- ✓ Open-source
- ✓ Multi-Layer Cloud Monitoring
- ✓ Platform Independent
- ✓ Capable of Supporting Elastic Applications
- ✓ Interoperable
- ✓ Scalable

<sup>&</sup>quot;JCatascopia: Monitoring Elastically Adaptive Applications in the Cloud", D. Trihinas and G. Pallis and M. D. Dikaiakos, 14th IEEE/ACM International Symposium on Cluster, Cloud and Grid Computing (CCGrid 2014), 2014



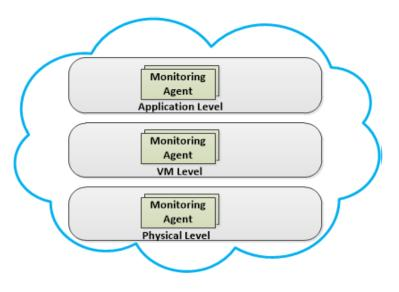


### JCatascopia Architecture





## **Monitoring Agents**

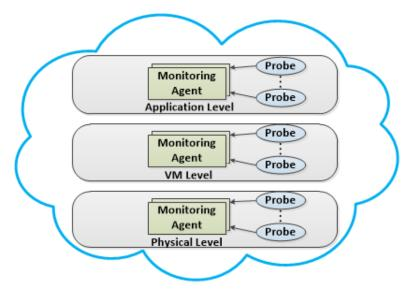


- Light-weight monitoring instances
- Deployable on physical nodes or virtual instances
- Responsible for the metric collection process
- Aggregate and distribute collected metrics (pub/sub)





## **Monitoring Probes**



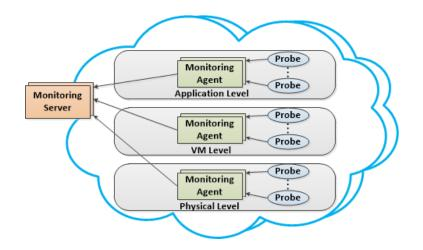
- The actual metric collectors
   managed by Monitoring Agents
- JCatascopia Probe API

- Dynamically deployable to Monitoring Agents
- Filtering mechanism at Probe level





# **Monitoring Servers**



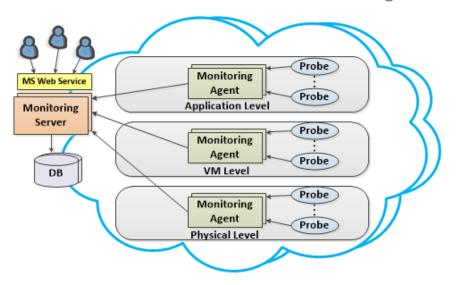
- Receive metrics from Monitoring Agents
- process and store metrics in Monitoring Database

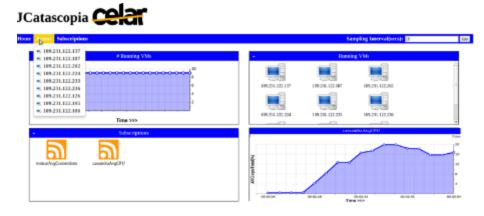
- Handle user metric and configuration requests
- Hierarchy of Monitoring
   Servers for greater scalability





### JCatascopia Architecture





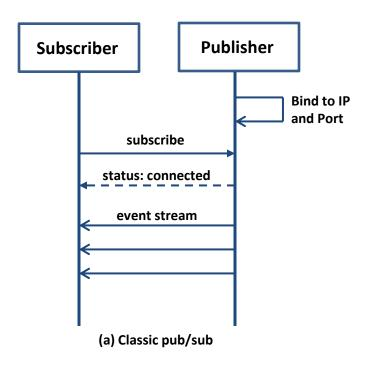
- JCatascopia REST API
- JCatascopia-Web User
   Interface

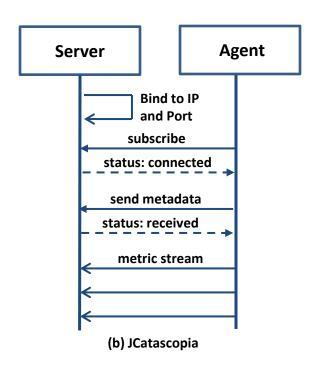
- JCatascopia Database Interface
  - Allows users to utilize their ownDatabase solution with JCatascopia
  - Currently available: MySQL, Cassandra





#### **Dynamic Agent Discovery and Removal**





#### **Benefits**

- Monitoring Servers are agnostic of Agent network location
- Agents appear dynamically

#### Eliminated the need to

- Restart or reconfigure Monitoring System
- Depend on underlying hypervisor
- Require directory service with Agent locations





# Metric Subscription Rule Language

Aggregate single instance metrics

```
SUM(errorCount)
```

 Generate high-level metrics at runtime

```
DBthroughput =
          AVG(readps+writeps)
```

```
<SubscriptionRule> ::= <Filter>, <Members>, <Action>

<Filter> ::= <MetricName> = <Expression> | <GroupFunction>(<Expression>)
<Expression> ::= <Operand> | <Operand> <Op> <Expression>
<Operand> ::= <Number> | <MetricName> | (<Expression>)
<Op> ::= +|-|*|/
<MetricName> ::= <String>
<GroupFunction> ::= AVG|SUM|MIN|MAX

<Members> ::= MEMBERS = ({<AgentID>,} <AgentID>)
<AgentID> ::= <String>

<Action> ::= ACTION = NOTIFY(<Act>) | PERIOD(<Number>)
<Act> ::= ALL | {<Relation> <Number>,} <Relation> <Number>
<Relation> ::= <|>|=|!=|>=|<=</pre>
```

#### **Subscription Rule Example**

Average DBthroughput from the low-level metrics readps and writeps of a database cluster comprised of N nodes:

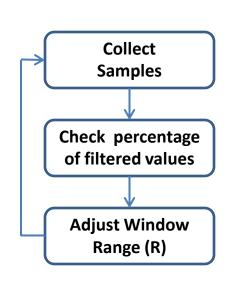
```
DBthroughput = AVG(readps + writeps)
    MEMBERS = [id1, ..., idN]
    ACTION = NOTIFY(<25,>75%)
```





# **Adaptive Filtering**

- Simple fixed uniform range filter windows are not effective:
  - i.e. filter currentValue if in window previousValue ±R
  - No guarantee that any values will be filtered at all
- Adaptive filter window range
  - window range (R) is not static but depends
     on percentage of values previously filtered







# **JCatascopia Evaluation**





#### **Evaluation**

- Validate JCatascopia functionality and performance
- Compare JCatascopia to other Monitoring Tools
  - Ganglia
  - Lattice Monitoring Framework
- Testbed
  - Different domains of Cloud applications
  - Various VM flavors
  - 3 public Cloud providers and 1 private Cloud





#### **Testbed**

Cloud Provider	VM no.	VM Flavor	Applications
GRNET Okeanos public Cloud	15	1GB RAM, 10GB Disk, Ubuntu Server 12.04 LTS	12 VMs Cassandra 3 VMs YCSB Clients
Flexiant FlexiScale platform	10	2 VCPU, 2GB RAM, 10GB Disk, Debian 6.07 (Squeeze)	HASCOP
Amazon EC2	10	m1.small with CentOS 6.4 (1VCPU, 1.7GB RAM, 160GB Disk)	an attributed, multi- graph clustering
OpenStack Private Cloud	60	2 VCPU, 2GB RAM, 10GB Disk, Ubuntu Server 12.04 LTS	algorithm

We have deployed on all VMs JCastascopia Monitoring Agents, Ganglia gmonds and Lattice DataSources





#### **Testbed - Available Probes**

Probe	Metrics	Period (sec)
CPU	cpuUserUsage, cpuNiceUsage, cpuSystemUsage, cpuIdle, cpuIOWait	10
Memory	memTotal, memUsed, memFree, memCache, memSwapTotal, memSwapFree	15
Network	netPacketsIN, netPacketsOUT, netBytesIN, netBytesOUT	20
Disk Usage	diskTotal, diskFree, diskUsed	60
Disk IO	readkbps, writekbps, iotime	40
Cassandra	readLatency, writeLatency	20
YCSB	clientThroughput, clientLatency	10
HASCOP	clustersPerIter, iterElapTime, centroidUpdTime, pTableUpdTime, graphUpdTime	20

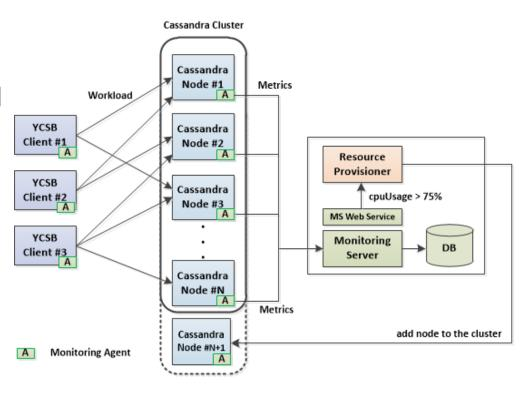




#### **Experiment 1. Elastically Adapting Cassandra Cluster**

- Scale out Cassandra cluster to cope with increasing workload
- Experiment uses 15 VMs in Okeanos cluster
- Subscription Rule to notify
   Provisioner to add VM when
   scaling condition violated:

```
cpuTotalUsage = AVG(1 - cpuIdle)
    MEMBERS = [id1, ..., idN]
    ACTION = NOTIFY(>=75%)
```



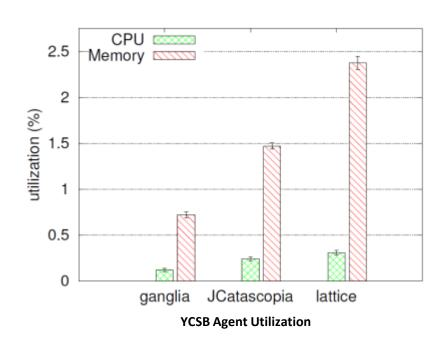
VMs	Probes
YCSB Clients	YCSB
Cassandra	CPU, Memory, Network, DisklO, Cassandra

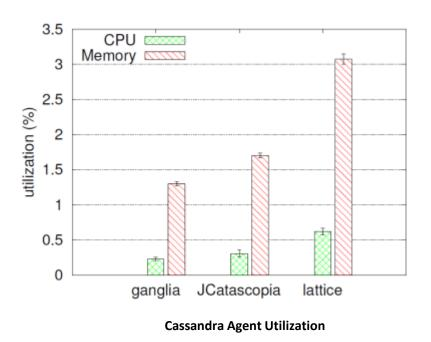




#### **Experiment 1. Elastically Adapting Cassandra Cluster**

#### **Monitoring Agent Runtime Impact**





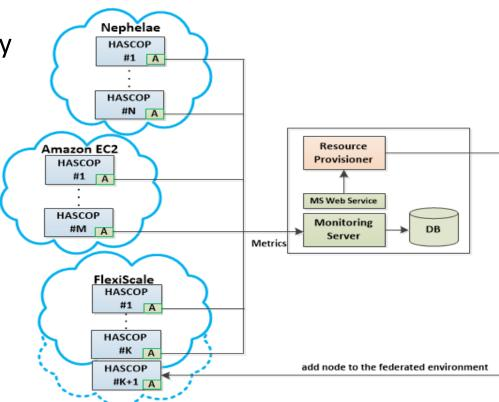




#### **Experiment 2. Monitoring a Cloud Federation Environment**

 Monitor an application topology spread across multiple Clouds:

- OpenStack (10 VMs)
- Amazon EC2 (10 VMs)
- Flexiant (10 VMs)
- Compare JCatascopia, Ganglia and Lattice runtime footprint
- Compare JCatascopia and Ganglia network utilization



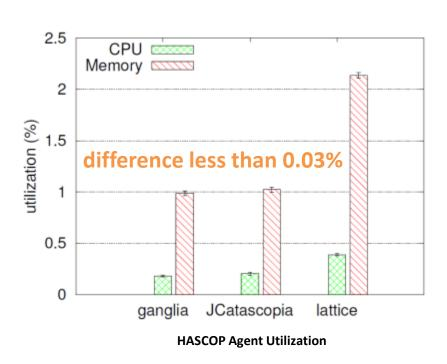
VMs	Probes
HASCOP	CPU, Memory, DiskUsage, HASCOP



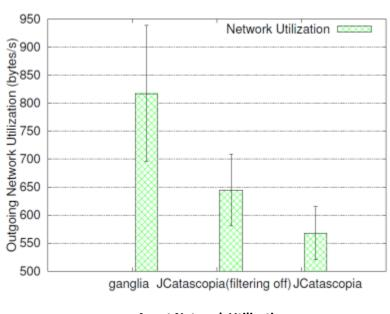


#### **Experiment 2. Monitoring a Cloud Federation Environment**

#### Monitoring Agent Runtime Impact



# Monitoring Agent Network Utilization



Agent Network Utilization

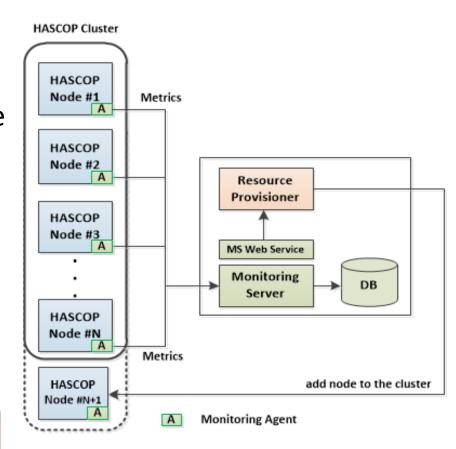
When in need of application-level monitoring, for a small runtime overhead, JCatascopia can reduce monitoring network traffic and consequently monitoring cost





#### **Experiment 3. JCatascopia Scalability Evaluation**

- Experiment uses the 60 VMs on OpenStack private Cloud to scale a HASCOP cluster
- 1 Monitoring Server for 60 Agents
- Subscription Rule:

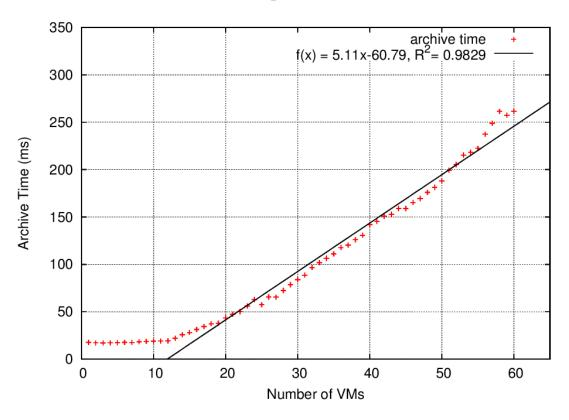


VMs	Probes
HASCOP	CPU, Memory, DiskUsage, HASCOP





## **Scalability Evaluation**



Archiving time grows linearly

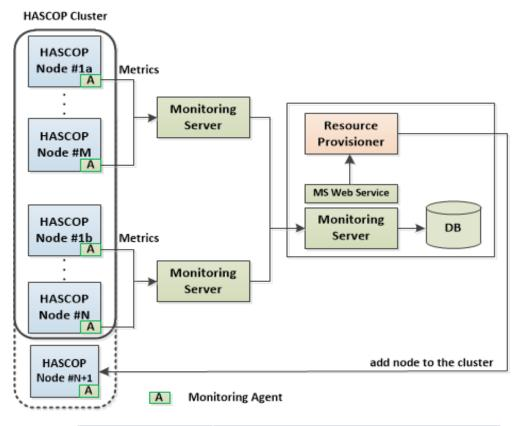




#### **Experiment 3. JCatascopia Scalability Evaluation**

#### **New Setup**

- 2 Intermediate Monitoring
   Servers which aggregate
   metrics from underlying
   Agents
- 1 root Monitoring Server

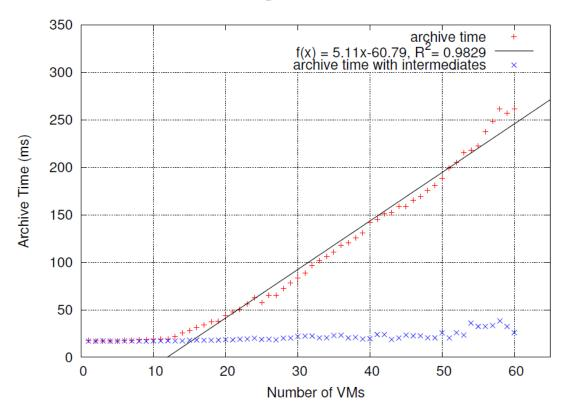


VMs	Probes
HASCOP	CPU, Memory, DiskUsage, HASCOP





## **Scalability Evaluation**



When archiving time is high, we can redirect monitoring metric traffic through Intermediate Monitoring Servers, allowing the monitoring system to scale





#### Conclusions

- Experiments on public and private Cloud platforms show that JCatascopia is:
  - capable of supporting automated elasticity controllers
  - able to adapt in a fully automatic manner when elasticity actions are enforced
  - <u>open-source</u>, interoperable, scalable and has a low runtime
     footprint





#### **Future Work**

- Further pursue adaptive filtering
- Enhance Probes with adaptive sampling
  - Adjust sampling rate when stable phases are detected
- Create Monitoring Toolkit for PaaS Cloud applications
- Provide Monitoring as a Service to Cloud consumers





## Acknowledgements





**JCatascopia** 

https://github.com/CELAR/cloud-ms







Laboratory for Internet Computing
Department of Computer Science
University of Cyprus

http://linc.ucy.ac.cy



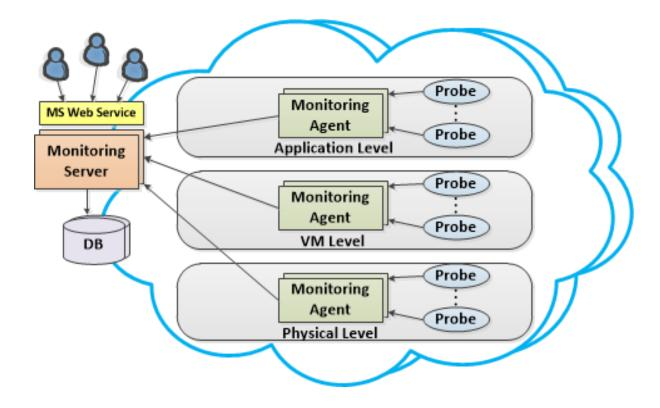


#### **BACKUP SLIDES**





## JCatascopia Architecture

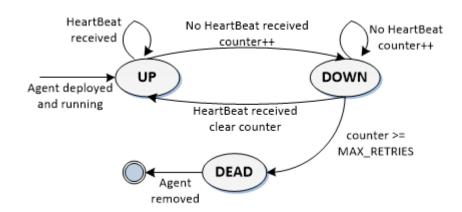






# **Dynamic Agent Removal**

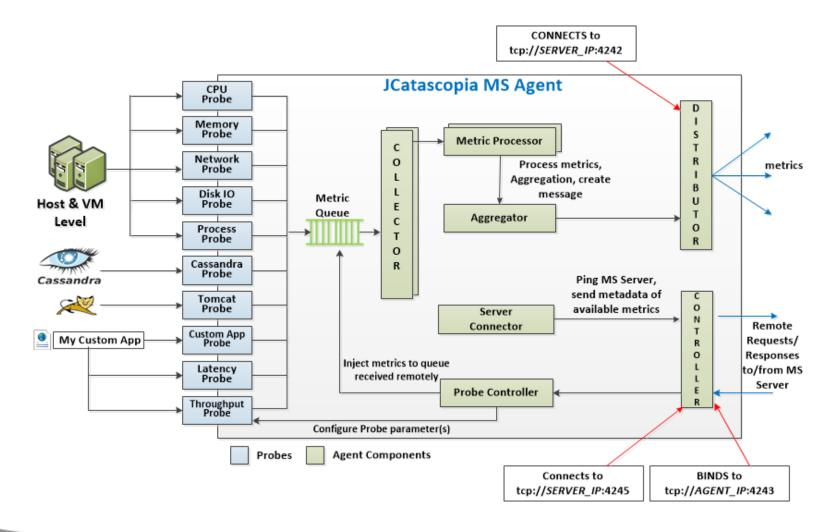
- Heartbeat monitoring to detect when Agents:
  - Removed due to scaling down elasticity actions
  - Temporary unavailable (network connectivity issues)







## **Monitoring Agents**







## **Monitoring Servers**

